## Oxford Owl

## https://www.oxfordowl.co.uk/

Once you type in the above web address, you will see this page. You will need to click on 'log in' inside the blue box.



Select 'Students', then input the log in details for your class.

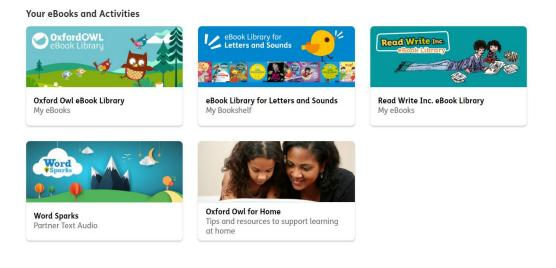
Login				
	Students	Teachers	Parents	
	Class or student us	sername	Login	
	<u>Help</u>		<u>Forgotten my login</u>	

.

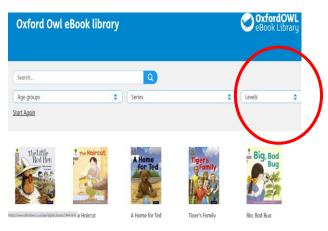
Class	Username	Password
Rainbows	rainbows000	yearR
Oak	oak111	year1
Apple	apple222	year2
Willow	willow333	year3
Ash	ash444	year4
Sycamore	sycamore555	year5
Beech	beech666	Year6

The log-ins for each class are...

From there, you will have access to Oxford Owl eBook Library, Read Write Inc eBook Library and eBook Library for Letters and Sounds which we use in school.



Click on your choice and it will give you some options.




## How to Use Oxford Owl

By selecting the 'levels' bar and scrolling down, you can choose books that are within the book band that your child is working on. You will need to scroll past all the numbered levels to get to our coloured book bands.

At the moment this is a huge library of books in which your child will be able to continue to read whilst learning from home. Please speak to your child's class teacher if you are unsure about which books to select. We are hoping that in time we can set each child in the school up with their own log in and their class teacher will be able to set specific books for them to read.

When you select your book, you can use the icons at the bottom of the page to navigate yourself around it. All eBooks up to book band white also have an audio feature to support your child.



I hope that you find this resource useful. If you have any problems, please speak to your class teacher.

